

· Patented intensity adjustment feature

DYMAX

- >17,000 mW/cm² initial intensity
- · Simple to operate and adjust
- Up to 2,000 hours useful bulb life
- · Integral shutter with digital timer
- Foot switch or PLC integration
- Proprietary "Cool Blue[™] filter virtually eliminates liquid lightguide degradation
- Wide range of lightguides available (liquid/fiber, single/multi-pole, various lengths)
- Easy-to-read, lighted front panel LCD display with enhanced unit status and notification displays
- Controlled power-up sequence ensures
 proper temperature
- Improved user interface for easier operation
- Smooth front panel surface that is easier to clean
- Extended exposure time settings to 9,999.9 seconds
- Fast bulb replacement

CE

BlueWave® 200 Version 3.1 Light-Curing Spot Lamp The Process Control You Need Without Added Cost

BlueWave[®] 200 3.1 is a high-intensity, light-curing spot-lamp system. This spotcuring lamp emits energy in the UVA and visible portion of the spectrum (300-450 nm) for light curing of adhesives, coatings, and encapsulants. Ideally suited for either manual or automated processes, the unit contains an integral shutter which can be actuated by a foot pedal or PLC and a universal power input that provides consistent performance at any voltage. A wide range of lightguides in various materials and configurations are available for use with this unit, providing application flexibility.

The BlueWave's new faceplate design features an improved operator interface with an easy-to-read LCD display. Also located on the faceplate is the unit's patented intensity adjustment control. This feature is important for validating an appropriate intensity range and maintaining that range during production. Users can manually adjust the unit's intensity to accommodate for bulb degradation and other factors that may affect intensity.

Version 3.1's design includes:

- Updated front panel and large color LCD display
- Smooth, easy-to-clean front faceplate
- Improved operator interface
- Controlled warm-up sequence
- Extended exposure timer setting to 9,999.9 seconds
- No light leakage from enclosure

How Does the BlueWave® 200's Patented Intensity Adjustment Feature Work?

All bulbs used to power high-intensity light-curing spot lamps degrade over time from normal use. This typically results in a gradual decrease in total intensity as the bulb ages (shown in Chart 1). For this reason, UV light-curing processes are usually validated using the lowest acceptable intensity level to maximize bulb life. However, this means that for the majority of the production process, curing is being done with a higher intensity level than is actually necessary, therefore, it can be expected that the intensity will decrease over time. With the BlueWave® 200's patented intensity adjustment feature, users can maintain the qualified intensity range by manually increasing intensity output to offset this degradation. The adjustment is easily accomplished with the provided adjusting tool or by using the removable knob as shown in the photograph below. This feature is useful for both process validation and subsequent process control during production.

Validation

Prior to production, Dymax advises customers to conduct testing to determine the exposure time and intensity required to achieve full cure. Validating a UV light-curing process can be accomplished in one of two ways:

Set Exposure Time, Determine Intensity

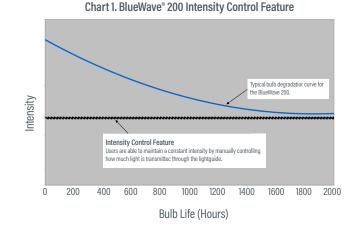
Users can specify a cure time and, through empirical testing, determine the intensity required to achieve full cure.

Set Intensity, Determine Exposure Time


Users can specify intensity (perhaps one that maximizes bulb life) through empirical testing to determine the exposure time required to achieve full cure. Note: As with any manufacturing process, it is advisable to incorporate a safety factor.

Control

UV process validation identifies a minimum acceptable intensity range that ensures complete cure in an acceptable cycle time. Users can choose to operate at full intensity (intensity adjusted to 100%) or maintain a constant intensity (at some lower level) through periodic manual adjustments. The average BlueWave 200 bulb will typically degrade <1% per eight hours of normal use. The good manufacturing practice of routine intensity measurement with a calibrated radiometer will determine when and if any adjustments are required.



Intensity Adjustment Options



The unit includes an intensity adjustment knob for fingertip adjustment or the adjustment can be performed with a flat-head screwdriver when the knob is removed.

Specifications

Specifications			
Part Numbers	41015BlueWave® 200, North American Version (120V Standard Plug)41014BlueWave® 200, Asian Version (Type G Plug)41013BlueWave® 200 with No Power Cord*38465Replacement Bulb		
Initial Intensities	Total (280-450 nm) 40+ W/cm ² Visible (400-450 nm) 17+ W/cm ² UVA** (320-395 nm) 17+ W/cm ² UVB (280-320 nm) 7 W/cm ²		
Intensity Adjustment	Manual from 1% to 100% output		
Power Requirements	100-240 VAC, 50-60 Hz, 2.5 Amps		
Power Supply	Solid-state, 200 Watt		
Bulb	200 Watt metal-halide bulb included; replacement in less than one minute		
Reflector	Elliptical; glass with dichroic coating to reflect UV and minimize IR		
Shutter Timer	Digital LCD timer up to 9,999.9 seconds; manual or timed shutter		
Shutter Activation	Foot switch or PLC		
I/O Port	15 pin D – sub-miniature connector		
	Inputs: Shutter activate, shutter deactivate, lamp control, PLC enable		
Signals (PLC Integration)	Outputs: Unit status, temperature fault, shutter fault, lamp status, power status, shutter status, lightguide status, bulb life warning, bulb life expired		
Cooling	Filtered fan arrangement; thermally controlled to maintain proper lamp temperature		
Display	LCD, monochromatic, 320 by 240 pixels		
Overall Dimensions (W x D x H)	12.5" x 12" x 6.5" (31.8 cm x 30.5 cm x 16.5 cm)		
Weight	12.75 lbs. (5.78 kg)		
System Warranty	One year from purchase		
Bulb Warranty	Ignition warranted for 2,000 hours		

* For customers in Europe, the appropriate power cord will be added.

** As measured with a Dymax ACCU-CAL^{III} 50 Radiometer (320-395 nm) and lightguide simulator. Excessive on/off cycles and improper cooling may affect the bulb degradation and therefore no warranty is expressed or implied.

Recommended Lightguides (sold separately)					
Part Numbers	Lightguide Description (all noted are liquid filled, quartz fiber are also available)		Typical Initial Intensity ¹ (W/cm ²)	Typical Intensity at 2,000 Hours' (W/cm²)	
5720	Single pole	5 mm x 1 Meter	17.0	8.0	
5721	Single pole	5 mm x 1.5 Meters	16.0	7.5	
5722	Single pole	8 mm x 1 Meter	13.0	6.5	
38476	Two pole	3 mm x 1 Meter	10.5	5.2	
38477	Three pole	3 mm x 1 Meter	9.0	4.5	
38478	Four pole	3 mm x 1 Meter	7.4	3.7	

¹ As measured with a Dymax ACCU-CAL[™] 50 radiometer (320-395 nm) and lightguide simulator. Excessive on/off cycles and improper cooling may affect bulb degradation and therefore no warranty is expressed or implied.

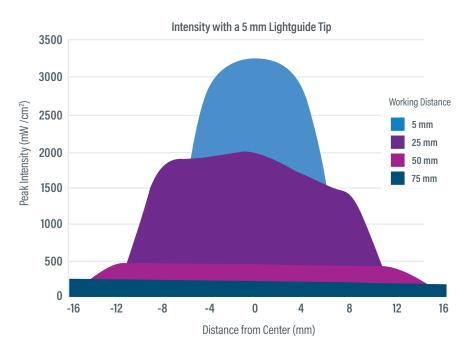


Lightguide End with Collimator Lens

BDYMAX

www.dymax.com

Accessories **Rod Lenses** 38699 2" x 2" Area (~100 mW/cm²) (rod lenses require an 8-mm lightguide) 38698 5" x 5" Area (~30 mW/cm²) **Collimator Lenses** 62649 3 mm Lightguide Tip (40° focused output) 62651 5 mm Lightgiude Tip 39029 3 mm/60° **Angled Terminators** 39030 3 mm/90° for Lightguides 38042 5 mm/60° 38049 5 mm/90° **Mounting Stand** 39700 Fits 3-mm, 5-mm and 8-mm lightguides 39560 ACCU-CAL[™] 50 Radiometer for measuring the UV Radiometer intensity of spot lamps, flood lamps, and conveyor systems 35284 Clear **UV-Blocking, Over-the-Glasses** 35285 Tinted **Eye Protection** 35286 Dark Tint



Free Dymax Equipment Evaluation

Contact your Dymax representative to initiate rental of Dymax light-curing equipment. The highlights of the Dymax Equipment Try-and-Buy Program are:

- Two (2) weeks free evaluation and 6% per week thereafter
- Eight (8) weeks of rental fees are deducted from the price at purchase
- 50% of additional rental fees are deducted
- Customer pays shipping both ways

©2020-2023 Dymax Corporation. All rights reserved. All trademarks in this guide, except where noted, are the property of, or used under license by, Dymax Corporation, U.S.A. Please note that most light-curing and dispensing system applications are unique. Dymax does not warrant the fitness of the product for the intended application. Any warranty applicable to the product, its application and use is strictly limited to that contained in Dymax standard Conditions of Sale published on our website. Dymax recommends that any intended application be evaluated and tested by the user to ensure that desired performance criteria are satisfied. Dymax is willing to assist users in their performance testing and evaluation. Data sheets are available for valve controllers or pressure pols upon request. PBOS 2/16/2023